



The concrete look

Cemento Pietra 5 Kierrastone 7 Renegade 9

The terrazzo look

Isla 11 Venistone 13

The marble look

Invictus 15 Tundra 17

The stone look

Reverso Touchstone 21 Norcia 23 Bristol 27 Sella 29 Filita 31 Esla 33 Borgogna White 35 Tuffeau 37 Mas de Provence 39 Aquitaine 41 43 Lagos Lusso 45 47 Riverstone 49 Kempsey Albany 51 Massive Stone 53 Mars

The timber look

Treverkmore 57

What is shade variation? 61







Cemento Pietra

4 colourways, 2 sizes, V2

Features: glazed porcelain tile; classic style; concrete and stone look; rectified edge (R/T) Suggested uses: external and internal floors; wet areas; decking; pool areas





Kierrastone

4 colourways, 2 sizes, V2

Features: wall and floor tile; cushion edge; external finish

Suggested uses: internal and external areas, wet areas; different surface finishes allow for seamless lines between living rooms and outdoors





Renegade

6 colourways, 1 size, V2

Features: wall and floor tile; cushion edge, external finish

Suggested uses: internal and external areas, wet areas; different surface finishes allow for seamless lines between living rooms and outdoors



Ash 450 x 450mm 53545 (textured) P5



Beige 450 x 450mm 50946 (textured) P5



Black 450 x 450mm 50580 (textured) P5



Grey 450 x 450mm 50573 (textured) P5



Latte 450 x 450mm 50578 (textured) P5



White 450 x 450mm 51709 (textured) P5




Isla

4 colourways, 2 sizes, V2

Features: wall and floor tile; cushion edge, external finish

Suggested uses: internal and external areas, wet areas; different surface finishes allow for seamless lines between living rooms and outdoors






Venistone

5 colourways, 4 sizes, V2

Features: glazed porcelain wall and floor tile; rectified edge (R/T) Suggested uses: internal and external floors; wet areas; heavy traffic areas





Invictus

4 colourways, 1 size, V2



Beige R/T 600 x 1200mm 53939 (textured) P5



Ivory R/T 600 x 1200mm 53943 (textured) P5



Pearl R/T 600 x 1200mm 53972 (textured) P5



White R/T 600 x 1200mm 53947 (textured) P5



Tundra

3 colourways, 3 sizes, V2





Reverso

5 colourways, 1 size, V3



Avorio R/T 600 x 1200mm 53963 (textured) P5



Beige R/T 600 x 1200mm 53964 (textured) P5



Grigio R/T 600 x 1200mm 53966 (textured) P5



Silver R/T 600 x 1200mm 53969 (textured) P5



White R/T 600 x 1200mm 53967 (textured) P5



Touchstone

3 colourways, 1 size, V3



Gold R/T 600 x 1200mm 53777 (external outdoor)



Grey R/T 600 x 1200mm 53778 (external outdoor)



White R/T 600 x 1200mm 53776 (external outdoor)



Norcia

4 colourways, 6 sizes, V3

Features: glazed porcelain tile; classic style; concrete and stone look; rectified edge (R/T) Suggested uses: external and internal floors; wet areas; decking; pool areas



75 x 300mm (192 faces) 53751 (in/out)



Beige 300 x 300mm mosaic 53748 (in/out)



Beige R/T 300 x 600mm (48 faces) 53705 (in/out)



Beige R/T 398 x 600mm Coping (24 faces) 53708 (in/out)



Beige R/T 600 x 600mm (24 faces) 53706 (in/out) 53709 (in/out 2cm thick)



Beige R/T 600 x 1200mm (12 faces) 53707 (in/out)







Grey 300 x 300mm mosaic 53930 (in/out) P4



Grey R/T 300 x 600mm (48 faces) 53925 (in/out) P4



Grey R/T 398 x 600mm Coping (24 faces) 53926 (textured) P5



Grey R/T 600 x 600mm (24 faces) 53927 (in/out) P4 53928 (textured 2cm thick) P5



Grey R/T 600 x 1200mm (12 faces) 53929 (in/out) P4

Norcia (continued)






Light 300 x 300mm mosaic 53747 (in/out)




Light R/T 300 x 600mm (48 faces) 53700 (in/out)



Light R/T 398 x 600mm Coping (24 faces) 53703 (in/out)



Light R/T 600 x 600mm (24 faces) 53701 (in/out) 53704 (in/out 2cm thick)



Light R/T 600 x 1200mm (12 faces) 53702 (in/out)

Silver R/T 75 x 300mm (192 faces) 53749 (in/out)



Silver 300 x 300mm mosaic 53746 (in/out)



Silver R/T 300 x 600mm (48 faces) 53710 (in/out)



Silver R/T 398 x 600mm Coping (24 faces) 53713 (in/out)



Silver R/T 600 x 600mm (24 faces) 53711 (in/out) 53714 (in/out 2cm thick)



Silver R/T 600 x 1200mm (12 faces) 53712 (in/out)





Bristol

4 colourways, 1 size, V1

Features: glazed wall and floor tile; cushioned edge Suggested uses: internal walls and floors



Beige 450 x 450mm 53826 (textured)



Cement 450 x 450mm 53827 (textured)



Cream 450 x 450mm 53828 (textured)



Grey 450 x 450mm 53829 (textured)



Sella

3 colourway, 1 size, V3

Features: glazed porcelain structured wall tile; contemporary style; stack-stone alternative Suggested uses: internal and external walls; feature walls; planter boxes; indoor/outdoor and driveway



Grey 440 x 660mm 53639 (matt) P5



Natural 440 x 660mm 53640 (matt) P5



White 440 x 660mm 53638 (matt) P5





1 colourway, 2 sizes, V4

Features: glazed porcelain structured wall tile; contemporary style; stack-stone alternative Suggested uses: internal and external walls; feature walls; planter boxes; indoor/outdoor and driveway



Cobblestone 440 x 660mm 53643 (matt) P5



Flagstone 440 x 660mm 53644 (matt) P5



Esla

1 colourway, 2 sizes, V2

Features: glazed porcelain structured wall tile; contemporary style; stack-stone alternative Suggested uses: internal and external walls; feature walls; planter boxes; indoor/outdoor and driveway



Cobblestone 440 x 660mm 53641 (matt) P5



Flagstone 440 x 660mm 53642 (matt) P5



Borgogna White

2 colourway, 3 sizes, V2

Features: glazed porcelain structured wall tile; contemporary style; stack-stone alternative Suggested uses: internal and external walls; feature walls; planter boxes; indoor/outdoor and driveway



Cobblestone 440 x 660mm 53647 (matt) P5



Flagstone 440 x 660mm 53648 (matt) P5



Tuffeau

3 colourways, 2 sizes, V4

Features: glazed porcelain wall and floor tile; timeless style; additional French Pattern look Suggested uses: internal and external floors; wet areas; heavy traffic areas; pool surrounds



Bianco 408 x 614mm 53577 (external)



Bianco French Pattern 53583 (external) P5



Dorado 408 x 614mm 53579 (external)



Dorado French Pattern 53585 (external) P5



Terra 408 x 614mm 53581 (external)



Terra French Pattern 53587 (external) P5



Mas De Provence

2 colourways, 2 sizes, V2

Features: glazed porcelain wall and floor tile; rectified edge (R/T) Suggested uses: internal and external floors; wet areas; heavy traffic areas





Aquitaine

3 colourways, 2 sizes, V2

Features: glazed porcelain wall and floor tile; timeless style; additional French Pattern look Suggested uses: internal and external floors; wet areas; heavy traffic areas; pool surrounds



Beige 408 x 614mm 50512 (matt) P4 50513 (textured) P5



Beige French Pattern* 50514 (matt) P4 50515 (textured) P5



Grigio 408 x 614mm 50517 (matt) P4 50518 (textured) P5



GrigioFrench Pattern*
50519 (matt) P4
50520 (textured) P5



Silver 408 x 614mm 53830 (textured) P5



Silver French Pattern* 53831 (textured) P5

^{*} French Pattern contains the following sizes: 408 x 614mm + 408 x 408mm + 203 x 408mm + 203 x 203mm = 0.75sqm



Lagos

2 colourways, 1 size, V3

Features: glazed porcelain wall and floor tile; rectified edge (R/T)

Suggested uses: internal and external floors; wet areas; heavy traffic areas; pool surrounds



Ivory R/T 450 x 900mm 52440 (textured) P5



Light Grey R/T 450 x 900mm 52442 (textured) P5



Lusso

5 colourways, 1 size, V3

Features: glazed porcelain wall and floor tile; rectified edge (R/T) $\,$

Suggested uses: internal and external floors; wet areas; heavy traffic areas



Grigio R/T 600 x 600mm 52934 (in/out) P4



Naturale R/T 600 x 600mm 52935 (in/out) P4



Nero R/T 600 x 600mm 52936 (in/out) P4



Terra R/T 600 x 600mm 52937 (in/out) P4




White R/T 600 x 600mm 52938 (in/out) P4



Riverstone

2 colourways, 2 sizes, V2

Features: glazed porcelain wall and floor tile; rectified edge (R/T) Suggested uses: internal and external floors; wet areas; heavy traffic areas





Kempsey

4 colourways, 2 sizes, V2

Features: wall and floor tile; cushion edge; external finish

Suggested uses: internal and external areas, wet areas; different surface finishes allow for seamless lines between living rooms and outdoors



^{*} The 600 x 600mm size comes with a subtle shimmer that enhances the natural features such as veins and pebbles, but is a different surface to the other sizes



Albany

3 colourways, 2 sizes, V2

Features: wall and floor tile; cushion edge; external finish

Suggested uses: internal and external areas, wet areas; different surface finishes allow for seamless lines between living rooms and outdoors




Cream 450 x 450mm 52026 (textured) P5



Grey 450 x 450mm 52032 (textured) P5



White 450 x 450mm 52038 (textured) P5



Cream 600 x 600mm 52028 (textured) P5



Grey 600 x 600mm 52034 (textured) P5



White 600 x 600mm 52040 (textured) P5



Massive Stone

2 colourways, 1 size, V3

Features: glazed porcelain wall and floor tile; cushion edge

Suggested uses: internal and external floors; wet areas; heavy traffic areas; pool surrounds



Ash 408 x 614mm 52980 (matt) P3 52981 (textured) P5



Moon 408 x 614mm 52972 (matt) P3 52973 (textured) P5



Mars

4 colourways, 4 sizes, V3

Features: glazed porcelain wall and floor tile; rectified edge (R/T) Suggested uses: internal floors and walls; feature areas; wet areas



Beige R/T 300 x 300mm 53288 (in/out) P4



Cinder R/T 300 x 300mm 53292 (in/out) P4



Graphite R/T 300 x 300mm 53296 (in/out) P4



Light R/T 300 x 300mm 53284 (in/out) P4



Cinder 398 x 600mm Coping 53654 (textured) P5



Graphite 398 x 600mm Coping 53655 (textured) P5



Light 398 x 600mm Coping 53652 (textured) P5



Beige R/T 300 x 600mm 53289 (in/out) P4



Cinder R/T 300 x 600mm 53293 (in/out) P4




Graphite R/T 300 x 600mm 53297 (in/out) P4



Light R/T 300 x 600mm 53285 (in/out) P4



Beige R/T 600 x 600mm 53290 (in/out) P4



Cinder R/T 600 x 600mm 53294 (in/out) P4



Graphite R/T 600 x 600mm 53298 (in/out) P4



Light R/T 600 x 600mm 53286 (in/out) P4



Treverkmore

3 colourways, 1 size, V3

Features: glazed porcelain wall and floor tile; external finish; cushion edge Suggested uses: internal floors; wet areas; external floors; decks



Almond 200 x 1200mm 51723 (textured) P5



Coffee 200 x 1200mm 51726 (textured) P5



Oak 200 x 1200mm 51725 (textured) P5





Sydney Metro

Brookvale

271 Harbord Road, Brookvale NSW 2099 **p.** 1300 042 531

Miranda

1/189 Port Hacking Road (North), Miranda NSW 2228 **p.** 1300 054 756

Narellan

296 Camden Valley Way, Narellan NSW 2567 **p.** 1300 062 402

Newport

4/343 Barrenjoey Road, Newport NSW 2106 **p.** 1300 854 914

Padstow

107 Fairford Road, Padstow NSW 2211 **p.** 1300 068 625

Wentworthville

405 Great Western Highway, Wentworthville NSW 2145 **p.** 1300 069 836

Woollahra

146 Edgecliff Road, Woollahra NSW 2025 **p.** 1300 195 930

Regional NSW

Beresfield

Unit 3, 26 Balook Drive, Beresfield NSW 2322 **p.** 1300 036 944

Coffs Harbour

155 Orlando Street, Coffs Harbour NSW 2450 **p.** 1300 042 899

Grafton

56B Pound Street, Grafton 2460 **p.** 1300 194 361

Port Macquarie

181 Lake Road, Port Macquarie NSW 2444 **p.** 1300 068 875



colortile.com.au



(o) colortile_australia



f ColorTileAustralia

What is shade variation?

The shade (colour, tone, texture and value) of all ceramic floor tiles vary. To help identify the expected variation, the indicators are:

V1 LOW VARIATION: Least possible shade variation among pieces of tile in a box of this product. When installed, this tile shade provides a uniform appearance and give floors and walls an even harmony.

V2 MODERATE VARIATION: Low to moderate shade variation. Like most natural materials, this tile has a subtle variation that adds a refined modulation to floors and walls.

V3 HIGH VARIATION: Considerable shade variation present among pieces of tile in a box of this product. The tiles share the same core colours, but with more variation between the colours. It provides a spontaneous shade variation within the same colour range that highlights the lustrous texture variations.

V4 RANDOM VARIATION: Highest possible shade variation. For this colours vary from tile to tile. The luxurious shade and colour shifts create customised floor and wall tiles which allow for rich fashion statements to emerge.



Low Variation



Moderate Variation



High Variation



Random Variation

Shade variation is based on production run. Some tiles look the same when they belong to the same production run, but different when they have been produced in different runs. The changes relate to slight temperature or colouring changes.

RECOMMENDATIONS - Once delivered, check the tiles in all cartons to see if they are the same colour. Also check the code numbers of the boxes to see if they are from the same batch.

